Lambda Sensor LSU 4.9

www.bosch-motorsport.com





- ► Application: lambda 0.65 to ∞
- ▶ Wide band
- ► Exhaust gas temperature range (max.) for short time ≤ 1,030°C
- ▶ Max. Hexagon temperature 600°C

This sensor is designed to measure the proportion of oxygen in exhaust gases of automotive engines (gasoline or Diesel).

The wide band lambda sensor LSU 4.9 is a planar ZrO_2 dual cell limiting current sensor with integrated heater. Its monotonic output signal in the range of lambda 0.65 to air makes the LSU 4.9 capable of being used as a universal sensor for lambda 1 measurement as well as for other lambda ranges. The connector module contains a trimming resistor, which defines the characteristic of the sensor.

The main benefit of the LSU 4.9 is the robust design combined with the high Bosch production quality standard.

This lambda sensor operates only in combination with a special LSU-IC, used in most Bosch Motorsport ECUs and lambda control units like LT4. You'll find this unit and more on our homepage at Electronics/Sensor Interfaces.

Application	
Application	lambda 0.65 to ∞
Fuel compatibility	gasoline/Diesel/E85
Exhaust gas pressure	≤ 2.5 bar (higher with decrease accuracy)

Exhaust gas temperature range (operating)	< 930°C
Exhaust gas temperature range (max.) for short time	< 1,030°C
Hexagon temperature	< 600°C
Wire and protective sleeve tem- perature	< 250°C
Connector temperature	< 140°C
Storage temperature range	-40 to 100°C
Max. vibration (stochastic peak level)	300 m/s ²

Technical Specifications

Variations

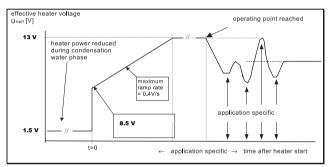
LSU 4.9 with automotive connector		
Connector	1 928 404 687	
Mating connector	D 261 205 356-01	
Wire length L	950 mm	
LSU 4.9 with motorsport connector		

Connector		AS 6-07-35PN		
Mating connector		AS 0-07-35SN		
Wire length L		200 to 950 mn	n	
Mechanic	al Data			
Weight w/o w	vire	120 g		
Thread		M18x1.5		
Wrench size		22 mm		
Tightening torque		40 to 60 Nm		
Electrical	Data			
Power supply	H+ nominal	7.5 V		
System supp	ly voltage	10.8 V to 16.5	V	
Heater power steady state		7.5 W		
Heater control frequency		≥ 100 Hz		
Nominal resistance of Nernst cell		300 Ω		
Max current load for Nernst cell		250 μΑ		
Character	ristic			
Signal output		I _P meas		
Accuracy at lambda 0.8		0.80 ± 0.01		
Accuracy at lambda 1		1.016 ± 0.007		
Accuracy at lambda 1.7		1.70 ± 0.05		
I _P [mA]	lambda	U _A [V], v=17	U _A [V], v=8	
-2.000	0.650	-	0.510	
-1.602	0.700	-	0.707	
-1.243	0.750	0.192	0.884	
-0.927	0.800	0.525	1.041	
-0.800	0.822	0.658	1.104	
-0.652	0.850	0.814	1.177	
-0.405	0.900	1.074	1.299	
-0.183	0.950	1.307	1.409	
-0.106	0.970	1.388	1.448	
-0.040	0.990	1.458	1.480	
0	1.003	1.500	1.500	
0.015	1.010	1.515	1.507	
0.097	1.050	1.602	1.548	
0.193	1.100	1.703	1.596	
0.250	1.132	1.763	1.624	

0.329	1.179	1.846	1.663
0.671	1.429	2.206	1.832
0.938	1.701	2.487	1.964
1.150	1.990	2.710	2.069
1.385	2.434	2.958	2.186
1.700	3.413	3.289	2.342
2.000	5.391	3.605	2.490
2.150	7.506	3.762	2.565
2.250	10.119	3.868	2.614

Please note: U_A is not an output signal of the lambda sensor, but the output of the evaluation circuit. Only I_P correlates with the oxygen content of the exhaust gas. Amplification factor v=17 is typically used for lean applications (lambda>1), amplification factor v=8 is typically used for rich applications (lambda<1).

Heater Strategy



Connectors and Wires

Connector	Please see variations
Mating connector	Please see variations
Sleeve	fiber glass / silicone coated
Pin 1	Pump current APE / IP
Pin 2	Virtual ground IPN / VM
Pin 3	Heater voltage H- / Uh-
Pin 4	Heater voltage H+ / Uh+
Pin 5	Trim resistor RT / IA
Pin 6	Nernst voltage UN / RE
Wire length	Please see variations
Various motorsport and automotive connectors are available on request.	

Installation Notes

This lambda sensor operates only in combination with a special LSU-IC, used in most Bosch Motorsport ECUs and lambda control units like LT4. You'll find this unit and more on our homepage at Accessories/Expansion Modules.

The lambda sensor should be installed at point which permits the measurement of a representative exhaust-gas mixture, which does not exceed the maximum permissible temperature.

Install at a point where the gas is as hot as possible.

Observe the maximum permissible temperature.

As far as possible install the sensor vertically (wire upwards).

The sensor is not to be fitted near to the exhaust pipe outlet, so that the influence of the outside air can be ruled out.

The exhaust-gas passage opposite the sensor must be free of leaks in order to avoid the effects of leak-air.

Protect the sensor against condensation water.

The sensor is not to be painted, nor is wax to be applied or any other forms of treatment. Use only the recommended grease for lubricating the thread.

Please find further application hints in the offer drawing at our homepage.

Safety Note

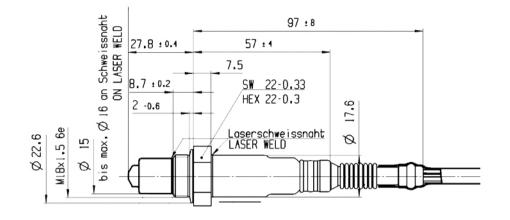
The Sensor is not intended to be used for safety related applications without appropriate measures for signal validation in the application system.

Ordering Information

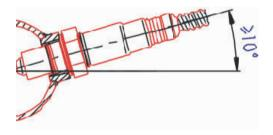
Lambda Sensor LSU 4.9 With automotive connector Order number 0 258 017 025

Lambda Sensor LSU 4.9 With motorsport connector Order number B 261 209 358-03

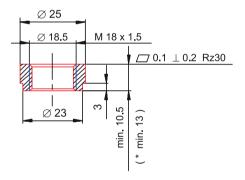
Dimensions



Mounting recommendation



Recommended materials for the mating thread in the exhaust pipe *: THexagon > 600°C or TGas > 930°C



Represented by:

Europe:

Bosch Engineering GmbH Motorsport Robert-Bosch-Allee 1 74232 Abstatt Germany Tel.: +49 7062 911 9101 Fax: +49 7062 911 79104 motorsport@bosch.com www.bosch.motorsport.de

North America: Bosch Engineering North America Motorsport 38000 Hills Tech Drive Farmington Hills, MI 48331-3417 United States of America Tel: +1 248 876 2977 Fax: +1 248 876 7373 motorsport@bosch.com www.bosch-motorsport.com

Latin America: Robert Bosch Ltda Motorsport Av Juscelino Kubitscheck de Oliveira 11800 Zip code 81460-900 Curitiba - Parana Brasilia Tel.: +55 41 3341 2057 Fax: +55 41 3341 2779

Asia-Pacific: Bosch Engineering Japan K.K. Motorsport 18F Queen's Tower C, 2-3-5 Minato Mirai Nishi-ku, Yokohama-shi Kanagawa 220-6218 Japan Tel.: +81 45 650 5610 Fax: +81 45 650 5611 www.bosch-motorsport.jp

Australia, New Zealand and South Africa: Robert Bosch Pty. Ltd Motorsport 1555 Centre Road Clayton, Victoria, 3168 Australia Tel.:+61 (3) 9541 3901 motor.sport@au.bosch.com

© Bosch Engineering GmbH 2015 | Data subject to change without notice 2779147659 | en, V3, 05. Nov 2015